2019 NETGEAR Sustainability Report

**NETGEAR®** 



# About NETGEAR

- At NETGEAR, we turn ideas into innovative networking products that connect people, power businesses, and advance the way we live.
- Be the Innovative Leader in connecting the World the Internet
- NETGER in every home and office

#### Environmental Commitment

- NETGEAR is committed to providing customers with high quality products that
  are environmentally sound, and to conducting our operations in an
  environmentally responsible manner. We are committed to comply with local
  laws and regulations in jurisdictions in which we operate, and plan for the
  recycle, reuse, or reclamation of our products and packaging. This commitment
  continues to be a driving force at NETGEAR, and a principle that is deeply
  ingrained in our values.
- As electronic waste continues to grow, NETGEAR is responding by reducing or eliminating hazardous materials in our products, helping to protect the health and safety of our employees, our customers, and the environment.

### Environmental Performance Overview 2018

Scope 1	Scope 2	Scope 3	Water 💍
Natural Gas and Diesel	Electricity	All Manufacturing Partners	Water Consumption
• 344.5 tCO <sub>2</sub> e	■ 1,799.36 tCO <sub>2</sub> e	■ 17,940 tCO <sub>2</sub> e	<ul> <li>3.14 Million Gallons</li> </ul>
<ul><li>63,000 Therms of Natural Gas</li><li>60 Gallons of Diesel</li></ul>	<ul><li>4,897 MWh consumed</li></ul>		

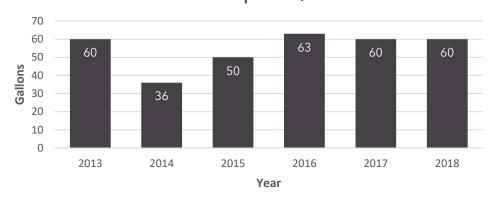
#### Waste Collection Overview 2018 - HQ

 NETGEAR Headquarters facility team is recycling cardboard, electronic wastes, batteries and many other types of waste onsite.

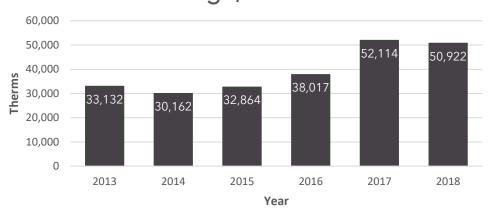
Waste & Recycling Indicators	Unit of Measure	2019 NETGEAR HQ
Landfilled	Cubic Meters	647
Packaging/Corrugated Cardboard	lb	25,000
E-Scrap	lb	12,124
Batteries	lb	229
Aluminum Cans	lb	349
PET Plastic	lb	275
Fluorescent Light Bulbs	lb	86

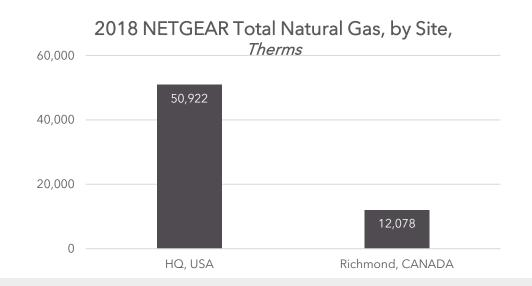
### Scope 1 - Natural Gas and Diesel

# NETGEAR HQ Annual Diesel Consumption, *Gallons*



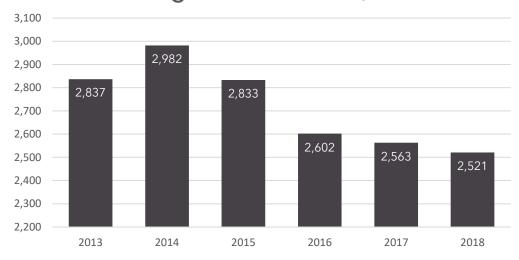
#### NETGEAR HQ Annual Natural Gas Usage, *Therms*



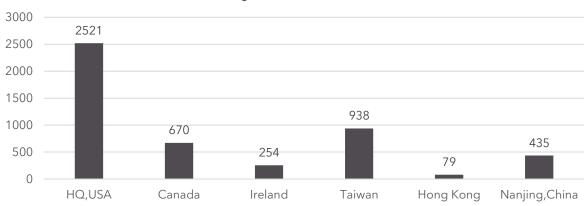


## Scope 2 - Electricity Usage

# NETGEAR HQ Annual Electricity Usage 2013-2018, *MWh*



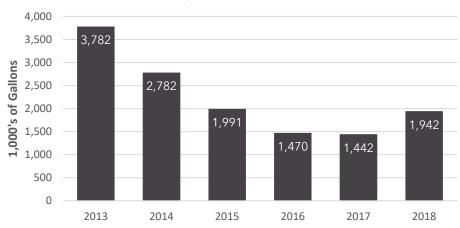
# 2018 NETGEAR Electricity Consumption, by site, *MWh*



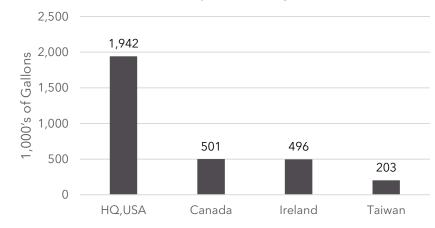
### Water Consumption

- By 2018, NETGEAR headquarters office (San Jose, California) has realized 49% water consumption reduction compared to 2013.
- There was the water leak on campus grounds from underneath during the period from June to middle of August in 2018, therefore, NETGEAR HQ has increased 35% water consumption compared to 2017.



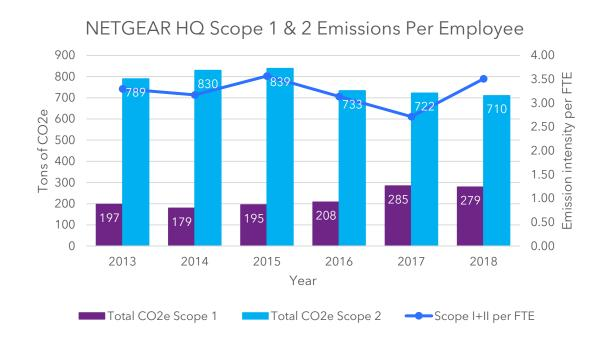


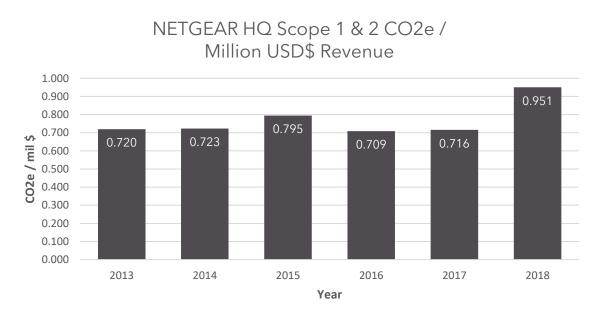
# 2018 NETGEAR Water Consumption, by site



#### NETGEAR Greenhouse Gas Emissions

• NETGEAR has converted Natural Gas, Diesel, Electricity consumption data to CO<sub>2</sub>e (Carbon dioxide equivalent) for the purpose of quantifying our green house gas emissions for a year over year comparison.





### NETGEAR, Inc. 350 East Plumeria Drive San Jose, CA 95134 USA

#### netgear.com

NETGEAR, the NETGEAR logo are trademarks and/or registered trademarks of NETGEAR, Inc. and/or its subsidiaries in the United States and/or other countries. Other brand names mentioned herein are for identification purposes only and may be trademarks of their respective holder(s).© 2018 NETGEAR, Inc. All rights reserved.